NORSE

GALVIN SERIES LINEAR LIGHT

KEY FEATURES

BODY

Elox aluminium profile, metal plate encaps finished in RAL 9006


OPTIC

Opal cover ACRYL SATINE

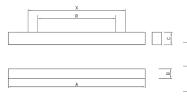
LED

Mid power LED

CRI 80 (CRI 90 on request)



DIMENSIONS



MODEL	A(mm)	B(mm)	C(mm)	R(mm)
OL-GALVIN-M1	592			260-550
OL-GALVIN-M2	1,185	66	100	700-1,100
OL-GALVIN-M3	1,485			700-1,400





















DALI DIM1-10V DC Recessed Option is available

TECHNICAL SPECIFICATION

W	-	lm/W	K
17	1,450lm	85	3,000K 4,000K
25	2,000lm	80	
34	2,900lm	85	
54	4,300lm	80	
50	4,300lm	86	
66	5,300lm	80	
	17 25 34 54 50	17 1,450lm 25 2,000lm 34 2,900lm 54 4,300lm 50 4,300lm	17 1,450lm 85 25 2,000lm 80 34 2,900lm 85 54 4,300lm 80 50 4,300lm 86


Fabiia, G08, The Light Box, 111 Power Road, Chiswick, London W4 5PY, United Kingdom. contact@norse.lighting | www.norse.lighting

DATASHEET



GALVIN SERIES LINEAR LIGHT

PHOTOMETRIC DRAWINGS



Fabiia, G08, The Light Box, 111 Power Road, Chiswick, London W4 5PY, United Kingdom. $contact@norse.lighting \mid www.norse.lighting$